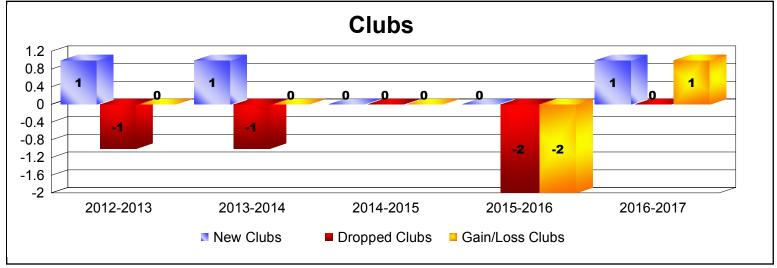
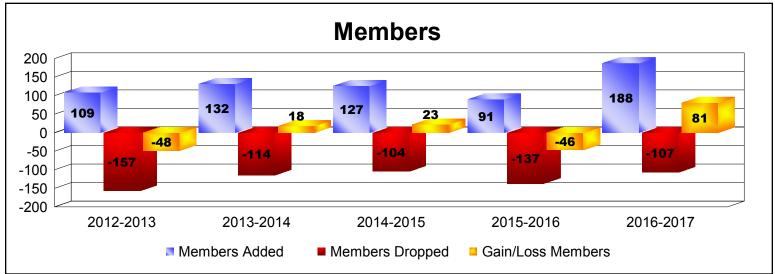
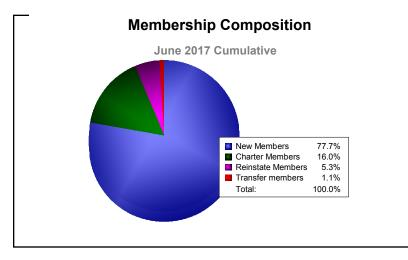
District 310 B

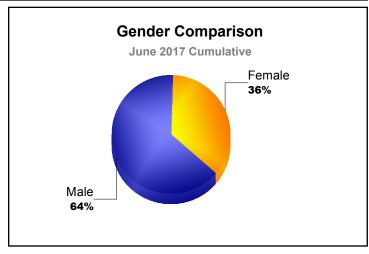
As of June 2017 Cumulative

Year	New Clubs	Dropped Clubs	Gain/ Loss Clubs	New Members	Charter Members	Reinstate Members	Transfer Members	Total Member Added	Total Members Dropped	Gain/ Loss Members
2012-2013	1	-1	0	79	21	8	1	109	-157	-48
2013-2014	1	-1	0	101	26	3	2	132	-114	18
2014-2015	0	0	0	121	1	5	0	127	-104	23
2015-2016	0	-2	-2	85	0	6	0	91	-137	-46
2016-2017	1	0	1	146	30	10	2	188	-107	81
Average	1	-1	0	106	16	6	1	129	-124	6









MBR0065 Page 1 of 1 7/21/2017 12:50:11PM